Mutation and binding-induced fold switching

Christian Holzgräfe

CBBP Lund

August 18, 2012

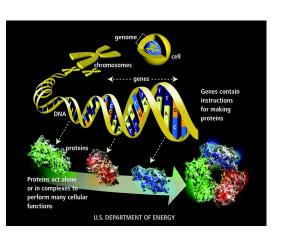
Overview

- Protein Facts
- 2 Introduction to protein structure
- Simulations
- 4 Fold switching

Table of Contents

- Protein Facts
- 2 Introduction to protein structure
- Simulations
- 4 Fold switching

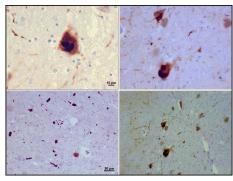
Overview



- Machinery of life
- Encoded in DNA

DOE

Why do we want to study proteins?



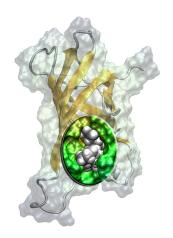
Wikipedia

- Understanding of biological processes
- Target for drug design

Table of Contents

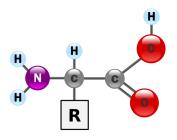
- Protein Facts
- 2 Introduction to protein structure
- Simulations
- Fold switching

Proteins - From structure to function



- Structure needed to carry out function
- Example: Binding surfaces

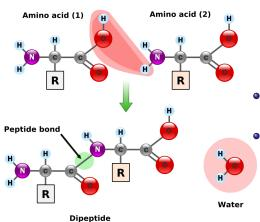
Basic building blocks



macrotomicro.blogspot.com

- 20 different amino acids
- 4 different groups

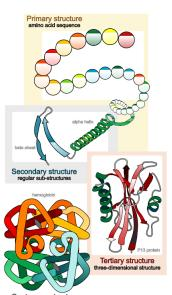
Peptide bonds



- Proteins are long chains of amino acids (often ¿ 200)
 - Interactions between amino acids determine structure

macrotomic ro.blog spot.com

Levels of structure

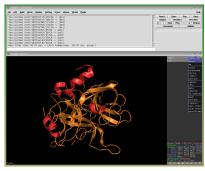


- Secondary: Alpha Helices and beta sheets
- Tertiary: 3D arrangement or fold

Table of Contents

- Protein Facts
- 2 Introduction to protein structure
- Simulations
- 4 Fold switching

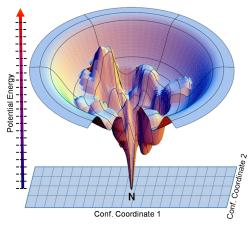
Why computer simulations?



Wikipedia

- Refine experimental data
- Find mechanisms by which proteins fold and interact
- Guide experimental search for protein design

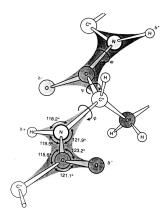
The protein energy landscape



cs.gmu.edu

- Structure of a protein is hard to tell from sequence
- Energy landscape determined by interactions between amino acids
- Levinthal Paradox

Metropolis Monte Carlo



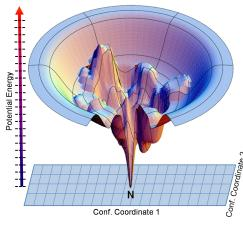
cmgm.stanford.edu

- Make a trial move for a degree of freedom of the chain
- ullet Calculate new energy ΔE
- Accept new configuration with probability $e^{-\beta\Delta E}$

Metropolis Monte Carlo, Results

- Samples according to Boltzmann distribution: $\frac{\sum_{E} e^{-\beta E} O(E)}{\sum_{E} e^{-\beta E}}$
- Get interesting quantities like average energy, heat capacity, etc.

Simulated Tempering



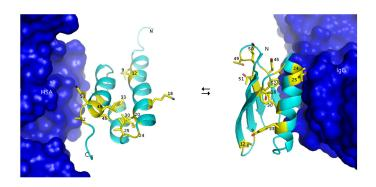
cs.gmu.edu

- Want to jump out of local minima
- Allow change of temperature with probability $e^{-(\Delta \beta E + \Delta g)}$
- Optimize g parameters to visit all temperatures equally

Table of Contents

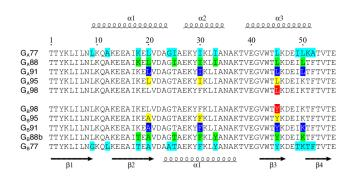
- Protein Facts
- 2 Introduction to protein structure
- Simulations
- 4 Fold switching

Experimental background: Protein GA and GB



- Two domains of protein G from Streptococcus
- Bind to proteins in blood serum
- Might allow bacteria to camouflage

The mutational pathway



Alexander, PNAS 2009 106 (50) 21149-21154

Cbeta model, coarse grained



- Only three types of amino acids, represented by spheres
- Basic MC and Simulated Tempering
- Fold switch achieved



Cbeta model, binding



- How do the binding properties vary along the mutational path?
- Does the fold of a sequence switch upon binding?



Summary

- MC simulations useful tool to elucidate protein folding and binding
- GA and GB exhibit mutation and binding-induced fold switching
- Sequence-Structure space can be mapped using coarse grained models